NicheJungle Korea Reunification SDG

Class A



Key Information	
Fund Type	UCITS
Fund Currency	EUR
Net Asset Value per share	1055.57 EUR
Fund Size (mln)	14.63 EUR
Inception Date	17.10.2022
Benchmark	No
ISIN	IE00007XSO15
Refinitiv	LP68732507
Bloomberg	NIJUKRA ID
Management Company	Carne Global Fund Managers (Ireland)
Investment Manager	Niche Asset Management

Minimum initial subscription	1000 EUR	
Management Fee	2%	
Ongoing Charge	2.88%	
Performance Fee	20% absolute yearly HWM	
Income	Reinvested	

Fund Characteristics	
Number of Holdings	123 – (set range 100-150)
Average holding weight	0.72%
Average Market Cap (Bln. Euro)	2.41
% Large Cap > € 5bln	17%
% Mid Cap € 1bln - € 5bln	17%
% Small Cap <€ 1bln	66%

<u>Fundamentals</u> (last available)	
EV/SALES	0,5x
EV/EBITDA	3,6x
P/E	6,2x
Div Yield	3,8%
P/TBV	0,6x

INVESTMENT OBJECTIVE

The investment objective of the Project is to seek to achieve capital growth over the medium to long term.

The Project is actively managed and not with reference to a Benchmark. The Fund will invest from 65% - 100% of its net assets in equity securities of South Korean Companies.

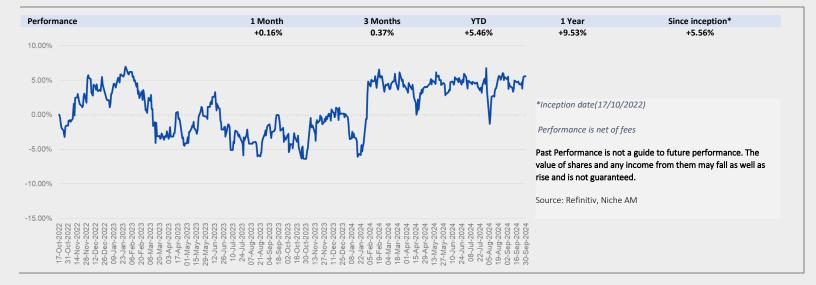
The project invests in South Korean companies that would benefit from the reconciliation between North and South Korea. Those are companies with a strong domestic business. The investee companies must be functional to the achievement of the SDGs and are responsive to direct engagement on sustainability.

The project AUM is capped at 25 mln EUR, at which point it will close to new investors. The reason for this is that above a certain AUM the approach cannot be consistent, and the liquidity deteriorates.

The project will return funds to investors once the valuation target is reached (set by the investment team in the "valuation gap report").

The investment approach is fundamental and value.

The portfolio is well diversified and classified as art. 8 SFDR.



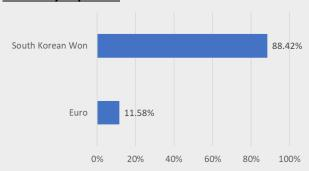




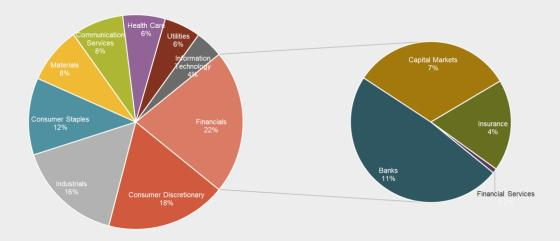
Asset Allocation

Equity Equity 10.84% Monetary Instruments 0.78% 0% 20% 40% 60% 80% 100%

Currency Exposure



Breakdown by Sector



Top Holdings

Top 10	Top Holdings				
Top 10 16.7% Top 10 16.7% Top 10 16.7% Top 10 16.7% Korea Electric Power Corp Woori Financial Group Hyundai Engineering Construction-Reg Shs Cuckoo Electronics Co Ltd Lg Electronics Inc Pfd Shs.Non Voting Bnk Financial Group Inc Kyungdong City G Kb Financial Group Inc Hands Financial Group Inc Cgwangjushinsegae Co Ltd Hyundai G.F. Holdings Cj Cheiljedang Corp Cj Freshway Corp Global Enterprise Co Ltd Hecto Innovation Co Ltd How Coway Co Ltd How Coway Co Ltd How Coway Co Ltd How Common Hands Hospital Hands Hospital Hands Hospital Hands Hospital H				Company	
Top 10				Lg Uplus Corp - Reg Shs	1.93%
Top 10 16.7% Korea Electric Power Corp Handsome 1.66% Korea Electric Power Corp Woori Financial Group Kt Corporation Hyundai Engineering Construction-Reg Shs Cuckoo Electronics Co Ltd Maeil Dairies Co Ltd 1.48% Lg Electronics Inc Pfd Shs.Non Voting Lg Electronics Inc Pfd Shs.Non Voting 1.41% Samsung Securities Co Ltd - Reg Shs Bnk Financial Group Inc Kyungdong City G Kb Financial Group Inc Hana Financial Group Inc Gwangjushinsegae Co Ltd Hyundai G.F. Holdings Cj Cheiljedang Corp Cj Freshway Corp Global Enterprise Co Ltd Hecto Innovation Co Ltd Coway Co Ltd 1.03% Coway Co Ltd 1.03%				Indust Bk Of Korea	1.71%
Top 10 16.7% Handsome 1.66% Korea Electric Power Corp Woori Financial Group It Corporation Kt Corporation Hyundai Engineering Construction-Reg Shs Cuckoo Electronics Co Ltd Maeil Dairies Co Ltd Lg Electronics Inc Pfd Shs.Non Voting 1.41% Samsung Securities Co Ltd - Reg Shs I.41% Bnk Financial Group Inc Kyungdong City G Kb Financial Group Inc Hana Financial Group Inc Gwangjushinsegae Co Ltd Hyundai G.F. Holdings Cj Cheiljedang Corp Global Enterprise Co Ltd Hecto Innovation Co Ltd Lo3% Coway Co Ltd 1.03% Coway Co Ltd 1.03%				Dongwon Industries Co Ltd	1.69%
16.7% Korea Electric Power Corp 1.64% Woori Financial Group 1.63% Kt Corporation 1.62% Hyundai Engineering Construction-Reg Shs 1.57% Cuckoo Electronics Co Ltd 1.56% Maeil Dairies Co Ltd 1.48% Lg Electronics Inc Pfd Shs.Non Voting 1.41% Samsung Securities Co Ltd - Reg Shs 1.41% Bhk Financial Group Inc 1.40% Kyungdong City G 1.26% Kb Financial Group Inc 1.25% Hana Financial Group Inc 1.16% Gwangjushinsegae Co Ltd 1.16% Hyundai G.F. Holdings 1.14% Cj Cheiljedang Corp 1.10% Cj Freshway Corp 1.05% Global Enterprise Co Ltd 1.03% Coway Co Ltd 1.03%				Shinsegae Information & Comm	1.69%
Woori Financial Group 1.63% Kt Corporation 1.62% Hyundai Engineering Construction-Reg Shs 1.57% Cuckoo Electronics Co Ltd 1.56% Maeil Dairies Co Ltd 1.48% Lg Electronics Inc Pfd Shs.Non Voting 1.41% 34.6% Samsung Securities Co Ltd - Reg Shs 1.41% Bhk Financial Group Inc 1.40% Kyungdong City G 1.26% Kb Financial Group Inc 1.25% Hana Financial Group Inc 1.16% Gwangjushinsegae Co Ltd 1.16% Hyundai G.F. Holdings 1.14% Cj Cheiljedang Corp 1.10% Cj Freshway Corp 1.05% Global Enterprise Co Ltd 1.04% Hecto Innovation Co Ltd 1.03% Coway Co Ltd 1.03%		Top 10		Handsome	1.66%
Rt Corporation 1.62% Hyundai Engineering Construction-Reg Shs 1.57% Cuckoo Electronics Co Ltd 1.56% Maeil Dairies Co Ltd 1.48% Lg Electronics Inc Pfd Shs. Non Voting 1.41% Samsung Securities Co Ltd - Reg Shs 1.41% Bnk Financial Group Inc 1.26% Kyungdong City G 1.26% Kb Financial Group Inc 1.25% Hana Financial Group Inc 1.16% Gwangjushinsegae Co Ltd 1.16% Hyundai G.F. Holdings 1.14% Cj Cheiljedang Corp 1.00% Global Enterprise Co Ltd 1.04% Hecto Innovation Co Ltd 1.03% Coway Co Ltd 1.03% Coway Co Ltd 1.03%		16.7%		Korea Electric Power Corp	1.64%
Hyundai Engineering Construction-Reg Shs 1.57%				Woori Financial Group	1.63%
Cuckoo Electronics Co Ltd 1.56% Maeil Dairies Co Ltd 1.48% Lg Electronics Inc Pfd Shs.Non Voting 1.41% Samsung Securities Co Ltd - Reg Shs 1.41% Bnk Financial Group Inc 1.40% Kyungdong City G Kb Financial Group Inc 1.25% Hana Financial Group Inc 1.16% Gwangjushinsegae Co Ltd 1.16% Hyundai G.F. Holdings 1.14% Cj Cheiljedang Corp 1.00% Gj Freshway Corp 1.005% Global Enterprise Co Ltd 1.04% Hecto Innovation Co Ltd 1.03% Coway Co Ltd 1.03%				Kt Corporation	1.62%
Maeil Dairies Co Ltd				Hyundai Engineering Construction-Reg Shs	1.57%
Top 25 Lg Electronics Inc Pfd Shs.Non Voting 1.41% 34.6% Samsung Securities Co Ltd - Reg Shs 1.41% 34.6% Bnk Financial Group Inc 1.26% Kyungdong City G 1.25% Kb Financial Group Inc 1.25% Hana Financial Group Inc 1.16% Gwangjushinsegae Co Ltd 1.16% Hyundai G.F. Holdings 1.14% Cj Cheiljedang Corp 1.10% Cj Freshway Corp 1.05% Global Enterprise Co Ltd 1.04% Hecto Innovation Co Ltd 1.03% Coway Co Ltd 1.03%				Cuckoo Electronics Co Ltd	1.56%
Samsung Securities Co Ltd - Reg Shs 1.41%				Maeil Dairies Co Ltd	1.48%
34.6% Bnk Financial Group Inc Kyungdong City G Kb Financial Group Inc 1.26% Kb Financial Group Inc 1.25% Hana Financial Group Inc 1.16% Gwangjushinsegae Co Ltd 1.16% Hyundai G.F. Holdings 1.14% Cj Cheiljedang Corp 1.10% Cj Freshway Corp Global Enterprise Co Ltd 1.04% Hecto Innovation Co Ltd 1.03% Coway Co Ltd 1.03%				Lg Electronics Inc Pfd Shs.Non Voting	1.41%
Bnk Financial Group Inc Kyungdong City G 1.26% Kb Financial Group Inc 1.25% Hana Financial Group Inc 1.16% Gwangjushinsegae Co Ltd 1.16% Hyundai G.F. Holdings 1.14% Cj Cheiljedang Corp 1.10% Cj Freshway Corp Global Enterprise Co Ltd 1.04% Hecto Innovation Co Ltd 1.03% Coway Co Ltd 1.03%				Samsung Securities Co Ltd - Reg Shs	1.41%
Kb Financial Group Inc 1.25% Hana Financial Group Inc 1.16% Gwangjushinsegae Co Ltd 1.16% Hyundai G.F. Holdings 1.14% Cj Cheiljedang Corp 1.005% Gjobal Enterprise Co Ltd 1.04% Hecto Innovation Co Ltd 1.03% Coway Co Ltd 1.03%	34.070			Bnk Financial Group Inc	1.40%
Hana Financial Group Inc 1.16% Gwangjushinsegae Co Ltd 1.16% Hyundai G.F. Holdings 1.14% Cj Cheiljedang Corp 1.10% Cj Freshway Corp 1.05% Global Enterprise Co Ltd 1.04% Hecto Innovation Co Ltd 1.03% Coway Co Ltd 1.03%					1.26%
Gwangjushinsegae Co Ltd 1.16% Hyundai G.F. Holdings 1,14% Cj Cheiljedang Corp 1.10% Cj Freshway Corp 1.05% Global Enterprise Co Ltd 1.04% Hecto Innovation Co Ltd 1.03% Coway Co Ltd 1.03%				Kb Financial Group Inc	1.25%
Hyundai G.F. Holdings 1.14% Cj Cheiljedang Corp 1.10% Cj Freshway Corp 1.05% Global Enterprise Co Ltd 1.04% Hecto Innovation Co Ltd 1.03% Coway Co Ltd 1.03%				·	1.16%
Cj Cheiljedang Corp 1.10% Cj Freshway Corp 1.05% Global Enterprise Co Ltd 1.04% Hecto Innovation Co Ltd 1.03% Coway Co Ltd 1.03%				Gwangjushinsegae Co Ltd	1.16%
Cj Freshway Corp 1.05% Global Enterprise Co Ltd 1.04% Hecto Innovation Co Ltd 1.03% Coway Co Ltd 1.03%				,	1.14%
Global Enterprise Co Ltd 1.04% Hecto Innovation Co Ltd 1.03% Coway Co Ltd 1.03%					
Hecto Innovation Co Ltd 1.03% Coway Co Ltd 1.03%					
Coway Co Ltd 1.03%				·	
·				Hecto Innovation Co Ltd	1.03%
Ace Bed Co Ltd 1.01%				•	
				Ace Bed Co Ltd	1.01%

Portfolio Liquidity

Liquidation time horizon

1 day	5 days	10 days	30 days
79%	97%	100%	100%

Assumptions for the time it takes to liquidate assets for cash on a daily basis:

- Equity: orders placed on the market at 33% of volumes; average 3 months volumes considered
- Fixed income: 0,05% amount outstanding





Monthly Factsheet

30 September 2024

This document, any presentation made in conjunction herewith and any accompanying materials are preliminary and for information only. They are not an offering memorandum, do not contain any representations and do not constitute or form part of an offer or invitation to subscribe for any of Niche's funds (each, the" Fund"). Further they do not constitute or form part of any solicitation of any such offer or invitation, nor do they (or any part of them) or the fact of their distribution, form the basis of, or can they be relied on, in connection with any contract therefor. The information contained in this report has been compiled exclusively by Niche Asset Management Ltd which is authorised and regulated by the Financial Conduct Authority (RN783048) and is registered in England & Wales 10805355. The information and views contained in this document are not intended to be complete and may be subject to change at any time. No representation, warranty or undertaking, stated or implied, is given as to the accuracy of the information or views in this document and no liability for the accuracy and completeness of information is accepted by Niche Asset Management Ltd and/or its partners. The investment strategy of the Fund is speculative and involves a substantial degree of risk of losing some or all the capital invested. Market, political, counterparty, liquidity and other risk factors may have a significant impact on the investment objectives of the Fund, while past performance is not a guide or otherwise indicative of future results. The distribution of this document and the offering of the Fund's shares in certain jurisdictions may be restricted by law and therefore persons into whose possession this document comes should inform themselves about and observe any such restrictions. The Funds are not yet available for distribution in all countries, it will be only subject to registration with the local supervisory Authority. Potential investors are invited to contact Niche Asset Management Ltd. to check registration co

This document is a marketing communication intended for professional investors only. Potential investors are recommended to carefully read Prospectuses and Key Investor Information Documents (KIIDs) before making any final investment decision. Prospectuses, supplements and KIIDs are available free of charge at https://nichejungle.com/regulatory-documents.

Investment Manager

Niche AM Ltd

+44 (0) 2045471610

massimo.baggiani@nicheam.com andrea.andreis@nicheam.com

www.nicheam.com

Investor Relations

Paolo Milella
Director of Communication

+44 (0) 2045471610

paolo.milella@nicheam.com

Fund presentation

KID

Key Risks

Market Risk: The value of investments and the income from them can fall and investors may get back less than the amount invested. The fund invests in equity and equity related securities. These are sensitive to variations in the stock markets which can be volatile and change substantially in short periods of time.

Counterparty risk: which may occur due to the exposure the Fund might have through contracts with third parties.

Credit risk: which are linked to the debt securities the Fund may invest in.

Currency risk: when the Fund invests in assets denominated in a different currency. A devaluation of the asset's currency relative to the currency of the Fund will lead to a reduction in the value of the Fund.

Liquidity risk: which may occur when investments are made in financial instruments that could have a lower level of liquidity in some circumstances for example in the case of a market crash or default of issuers; due to significant redemptions by shareholders resulting in a potential decrease of the value of certain of the Fund's investments.

Operational risk: which may occur due to technical issues for example natural disasters, misunderstandings, and fraud.

Full details of all risks the Fund is exposed to are provided in the prospectus.



