31 March 2024

NicheJungle Indonesian Infrastructure Small Caps SDG

INVESTMENT OBJECTIVE

Class Q

Entry/Exit Charge

Management Fee

Ongoing Charge

Income

Performance Fee

Fund Characteristics Number of Equity Holdings

Average holding weight

% Large Cap >€ 5bln % Mid Cap € 1bln - € 5bln

% Small Cap <€ 1bln

EV/SALES

EV/EBITDA

-3.50%

17-Nov-2023

21-Nov-2023

Average Market Cap (mln. Euro)

Fundamentals (last available)

Minimum initial subscription

Key Information	
Fund Type	UCITS
Fund Currency	EUR
Net Asset Value per share	993.98 EUR
Fund Size (mln)	10.73 EUR
Inception Date	17.11.2023
Benchmark	No
ISIN	IE000R9RIBW8
Refinitiv	LP68788768
Bloomberg	NIJUIDQ ID
Management Company	Carne Global Fund Managers (Ireland)
Investment Manager	Niche Asset Management

0%

1 share

0%

0.88% 20% absolute yearly HWM

Reinvested

117 - (set range 80-120)

0.65%

596

0%

23%

77%

0,7x

3.7x

The investment objective of the Project is to seek to achieve capital growth over the medium to long term.

The Project is actively managed and not with reference to a Benchmark. The Fund will invest from 65% to 100% of its net assets in small cap equity securities (with a market capitalisation below US\$ 4 billion) of companies domiciled in Indonesia or deriving at least 50% of their revenue from, and/or having at least 50% of their employees in, Indonesia ("Indonesian Small Caps"). The Project will invest from 58.5% - 100% of its net assets in Indonesian Small Caps that are infrastructure companies. Infrastructure companies means companies that at the time of the purchase of equity securities issued by them, are exposed to the development of Indonesia's infrastructure, including transport, energy, water, financial, retail, housing, agriculture, telecommunications and digital-related infrastructure.

The investee companies must be functional to the achievement of the SDGs and are responsive to direct engagement on sustainability.

The project AUM is capped at 20 mln EUR, at which point it will close to new investors. The reason for this is that above a certain AUM the approach cannot be consistent, and the liquidity deteriorates.

The project will return funds to investors once the valuation target is reached (set by the investment team in the "valuation gap report").

The investment approach is fundamental and value.

The portfolio is well diversified and classified as art. 8 SFDR.

20-Mar-2024

24-Mar-2024 28-Mar-2024

P/E	7,1x			
Div Yield	4,4%			
Р/ТВV	0,7x			
Performance	1 Month	3 Months	YTD	1 Year
	+1.11%	+0.19%	+0.19%	-
0.50%				
0.50%		λ.		*Inception date(17/11/20
1.00%	[]	_ ∫ V \	M	Performance is net of fee
2.00%		\sim \sim	2	Past Performance is not a value of shares and any in rise and is not guaranteed
2.50%	$\sqrt{-}$		\backslash	Source: Thompson Reuter
3.00%	V		V	

20-Jan-2024 24-Jan-2024


28-Jan-2024

01-Feb-2024 05-Feb-2024

13-Feb-2024 17-Feb-2024 21-Feb-2024

25-Feb-2024 29-Feb-2024 04-Mar-2024 08-Mar-2024 12-Mar-2024 16-Mar-2024

09-Feb-2024



a guide to future performance. The ncome from them may fall as well as ed.

Since inception* -0.60%

ers, Niche AM



11-Dec-2023

23-Dec-2023 27-Dec-2023

19-Dec-2023

15-Dec-2023

04-Jan-2024 08-Jan-2024

31-Dec-2023

12-Jan-2024 16-Jan-2024

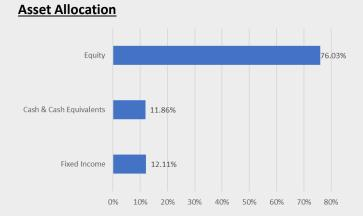
25-Nov-2023 29-Nov-2023

03-Dec-2023 07-Dec-2023

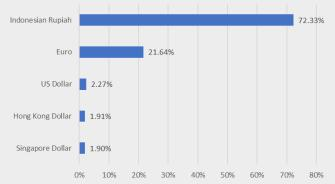


Monthly Factsheet

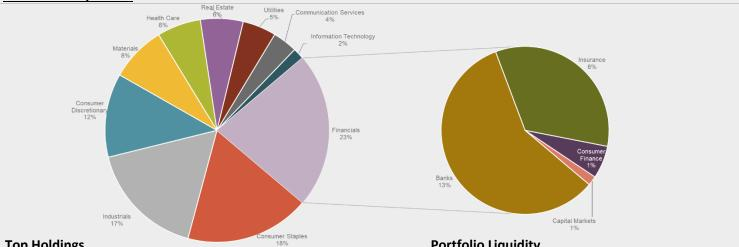
31 March 2024



Currency Exposure



Breakdown by Sector



Top Holdings

			Company	Weight at
				31/03/2024
			Pt Tempo Scan Pacific Tbk	2.32%
			Ramayana Lestari	2.00%
		Top 5	First Pacific Co Ltd	1.91%
		10.0%	Panin Insurance Tbk	1.91%
	Top 10		Bank Danamon Indonesia Series -A-	1.82%
	18.3%		Wijaya Karya Beton Tbk	1.76%
			Asuransi Tugu Pratama Indone	1.74%
			Perusahaan Gas Nega -B-	1.63%
			Pt Bank Btpn Tbk	1.59%
			Cikarang Listrindo Tbk	1.57%
			Prod Widyahusad Registered	1.54%
T 25			Panin Life	1.51%
Top 25		Indofood Sukses Makmur Tbk	1.46%	
38.3%			Pt Bank Tabungan Negara (Persero)	1.44%
			Pt Bumi Serpong Damai Tbk	1.44%
			Pt Bukalapak.Com Tbk	1.41%
			Pt Wijaya Karya Bangunan Gedung Tbk	1.40%
			Astra Graphia	1.32%
			Pp London Sumatra	1.28%
			Pt Mitra Pinasthika Mustika Tbk	1.24%
			XI Axiata	1.23%
			Pt Bank Tabungan Pensiunan Nasional Syar	1.23%
		Total Bangun Persad Tbk	1.23%	
			Dharma Satya Nusantara Tbk Pt	1.17%
			Golden Agri-Resources	1.16%

Portfolio Liquidity

Liquidation time horizon

1 day	5 days	10 days	30 days
65%	88%	93%	98%

Assumptions for the time it takes to liquidate assets for cash on a daily basis:

Equity: orders placed on the market at 33% of volumes; average 3 months volumes considered

- _ Fixed income: 0,05% amount outstanding
- Bond ETF 1 day





Monthly Factsheet

31 March 2024

This document, any presentation made in conjunction herewith and any accompanying materials are preliminary and for information only. They are not an offering memorandum, do not contain any representations and do not constitute or form part of an offer or invitation to subscribe for any of Niche's funds (each, the "Fund"). Further they do not constitute or form part of any solicitation of any such offer or invitation, nor do they (or any part of them) or the fact of their distribution, form the basis of, or can they be relied on, in connection with any contract therefor. The information contained in this report has been compiled exclusively by Niche Asset Management Ltd which is authorised and regulated by the Financial Conduct Authority (RN783048) and is registered in England & Wales 10805355. The information and views contained in this document are not intended to be complete and may be subject to change at any time. No representation, warranty or undertaking, stated or implied, is given as to the accuracy of the information or views in this document and no liability for the accuracy and completeness of information is accepted by Niche Asset Management Ltd and/or its partners. The investment strategy of the Fund is speculative and involves a substantial degree of risk of losing some or all the capital invested. Market, political, counterparty, liquidity and other risk factors may have a significant impact on the investment objectives of the Fund, while past performance is not a guide or otherwise indicative of future results. The distribution of this document and the offering of the Fund's shares in certain jurisdictions may be restricted by law and therefore persons into whose possession this document comes should inform themselves about and observe any such restrictions. The Funds are not yet available for distribution in all countries, it will be only subject to registration with the local supervisory Authority. Potential investors are invited to contact Niche Asset Management Ltd. to check registration co

This document is a marketing communication intended for professional investors only. Potential investors are recommended to carefully read Prospectuses and Key Investor Information Documents (KIIDs) before making any final investment decision. Prospectuses, supplements and KIIDs are available free of charge at https://nichejungle.com/regulatory-documents.

Investment Manager	Investor Relations
Niche AM Ltd	Hawksmoor Partners Limited
	Stuart Fieldhouse
+44 (0) 2045471610	+44 (0) 20 7014 8060
massimo.baggiani@nicheam.com	<u>Stuart@hawksmoorpartners.com</u>
andrea.andreis@nicheam.com	
www.nicheam.com	www.hawksmoorpartners.com

Fund presentation

<u>KID</u>

<u>Key Risks</u>

Market Risk: The value of investments and the income from them can fall and investors may get back less than the amount invested. The fund invests in equity and equity related securities. These are sensitive to variations in the stock markets which can be volatile and change substantially in short periods of time.

Counterparty risk: which may occur due to the exposure the Fund might have through contracts with third parties.

Credit risk: which are linked to the debt securities the Fund may invest in.

Currency risk: when the Fund invests in assets denominated in a different currency. A devaluation of the asset's currency relative to the currency of the Fund will lead to a reduction in the value of the Fund.

Liquidity risk: which may occur when investments are made in financial instruments that could have a lower level of liquidity in some circumstances for example in the case of a market crash or default of issuers; due to significant redemptions by shareholders resulting in a potential decrease of the value of certain of the Fund's investments.

Operational risk: which may occur due to technical issues, for example natural disasters, misunderstandings, and fraud.

Full details of all risks the Fund is exposed to are provided in the prospectus.



