31 December 2023

NicheJungle Korea Reunification SDG

Class Q

Entry/Exit Charge

Management Fee

Ongoing Charge

Performance Fee

Fund Characteristics

Number of Holdings

Average holding weight

Income

Div Yield

P/TBV

Minimum initial subscription

Key Information	
Fund Type	UCITS
Fund Currency	EUR
Net Asset Value per share	1031.41 EUR
Fund Size (mln)	12.77 EUR
Inception Date	17.10.2022
Benchmark	No
ISIN	IE000ROCQO77
Refinitiv	LP68732506
Bloomberg	NIJUKRQ ID
Management Company	Carne Global Fund Managers (Ireland)
Investment Manager	Niche Asset Management

0%

1 share

0%

0.97%

20% absolute yearly HWM

Reinvested

127 - (set range 100-150)

0.77%

3,9%

0,6x

INVESTMENT OBJECTIVE



The investment objective of the Project is to seek to achieve capital growth over the medium to long term.

The Project is actively managed and not with reference to a Benchmark. The Fund will invest from 65% - 100% of its net assets in equity securities of South Korean Companies.

The project invests in South Korean companies that would benefit from the reconciliation between North and South Korea. Those are companies with a strong domestic business. The investee companies must be functional to the achievement of the SDGs and are responsive to direct engagement on sustainability.

The project AUM is capped at 25 mln EUR, at which point it will close to new investors. The reason for this is that above a certain AUM the approach cannot be consistent, and the liquidity deteriorates.

The project will return funds to investors once the valuation target is reached (set by the investment team in the "valuation gap report").

The investment approach is fundamental and value.

The portfolio is well diversified and classified as art. 8 SFDR.

Average Market Cap (Bln. Euro)	2.13	
% Large Cap >€ 5bln	17%	
% Mid Cap € 1bln - € 5bln	19%	
% Small Cap <€ 1bln	64%	
<u>Fundamentals (last available)</u>		
EV/SALES	0,5x	
EV/EBITDA	3,2x	
P/E		_

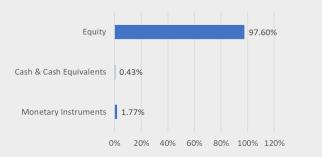
Performance	December	3 Months	YTD	1 Year	Since inception*
	+0.40%	+3.80%	+0.40%	+0.40%	+3.14%
10.00%					
8.00%					
6.00%				*Inception date(17/10/2	022)
4.00%	A A		_nn_	Performance is net of fea	25
2.00%	hull	MAL M	IN NUM		a guide to future performance. The ncome from them may fall as well as d.
4.00%	The D		ľW	Source: Thompson Reute	rs, Niche AM
-6.00%					
	20-460-2023 27-460-2023 13-Mar-2023 13-Mar-2023 13-Mar-2023 13-Mar-2023 13-Mar-2023 13-Mar-2023 13-Apr-2023 17-Apr	23-UIII-2023 23-UIII-2023 10-UIII-2023 24-UIU-2023 31-UIU-2023 31-UIU-2023 31-UIU-2023 21-AUG-2023 14-AUG-2023 21-AUG-2023 21-AUG-2023 11-Sep-2023 11-Sep-2023 11-Sep-2023 25-Sep-2023	02-Oct-2023 16-Oct-2023 16-Oct-2023 23-Oct-2023 06-Nov-2023 13-Nov-2023 13-Nov-2023 13-Nov-2023 13-Nov-2023 11-Dec-2023 11-Dec-2023 11-Dec-2023 27-Dec-2023		



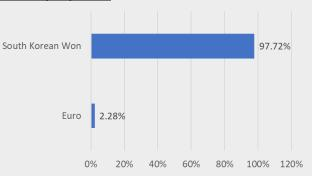


31 December 2023

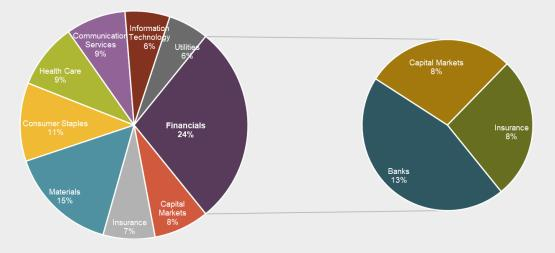
Asset Allocation



Currency Exposure



Breakdown by Sector



Top Holdings

			Company	Weight at 31/12//2023
			Indust Bk Of Korea	1.71%
			Soulbrain Holdings Co., Ltd.	1.64%
		Top 5	Kt Corporation	1.63%
		8.0%	Woori Financial Group	1.60%
	Top 10		Korea Gas Corp	1.50%
	15.3%		Kb Financial Group Inc	1.50%
			Hanwha Solutions Corporatio	1.46%
			Hana Financial Group Inc	1.43%
			Samsung Securities Co Ltd	1.42%
			Hecto Innovation Co Ltd	1.41%
			Cuckoo Electronics Co Ltd	1.32%
Top 25			DI E And C - Registered Shs	1.31%
34.2%			Bnk Financial Group Inc	1.30%
54.2%			Dongwon Industries Co Ltd	1.23%
			Kisco Corp Tentative	1.20%
			Asia Paper Manufacturing Co	1.20%
			Handsome	1.16%
			Tongyang Life	1.16%
			Daelim Industrial Pref/Non-Voting	1.15%
			Samsung Fire And Marine Insurance Pref.	1.15%
			Shinsegae Information & Comm	1.13%
			Skchem Non-Cum Pfd	1.12%
			Wimco Registered	1.11%
			Dgb Financial Group Ltd	1.11%
			Gwangjushinsegae Co Ltd	1.11%



Portfolio Liquidity

Liquidation time horizon

1 day	5 days	10 days	30 days
83%	97%	99%	100%

Assumptions for the time it takes to liquidate assets for cash on a daily basis:

- Equity: orders placed on the market at 33% of volumes; average 3 months volumes considered
- Fixed income: 0,05% amount outstanding



Monthly Factsheet

31 December 2023

This document, any presentation made in conjunction herewith and any accompanying materials are preliminary and for information only. They are not an offering memorandum, do not contain any representations and do not constitute or form part of an offer or invitation to subscribe for any of Niche's funds (each, the "Fund"). Further they do not constitute or form part of any solicitation of any such offer or invitation, nor do they (or any part of them) or the fact of their distribution, form the basis of, or can they be relied on, in connection with any contract therefore, the information contained in this report has been compiled exclusively by Niche Asset Management Ltd which is authorised and regulated by the Financial Conduct Authority (RN783048) and is registered in England & Wales 10805355. The information and views contained in this document are not intended to be complete and may be subject to change at any time. No representation, warranty or undertaking, stated or implied, is given as to the accuracy of the information or views in this document and no liability for the accuracy and completeness of information is accepted by Niche Asset Management Ltd and/or its partners. The investment strategy of the Fund is speculative and involves a substantial degree of risk of losing some or all of the capital invested. Market, political, counterparty, liquidity and other risk factors have a significant impact on the investment objectives of the Fund, while past performance is not a guide or otherwise indicative of future results. The distribution of this document and the offering of the Fund's shares in certain jurisdictions may be restricted by law and therefore persons into whose possession this document comes should inform themselves about and observe any such restrictions. The Fund is not yet available for distribution in all countries, it will be only subject to registration with the local supervisory Authority. Potential investors are invited to contact Niche Asset Management Ltd, in er to check registration countries. Any failure to comply with these restrictions could result in a violation of the laws of such jurisdiction. Any reproduction of this information, in whole or in part, without the prior consent of Niche Asset Management Ltd is also prohibited. This document may only be communicated or passed to persons to whom Niche Asset Management Ltd is permitted to communicate financial promotions pursuant to an exemption available in Chapter 4,12 of the Financial Conduct Authority's Conduct of Business Sourcebook ("COBS") ("Permitted Recipients"). In addition, no person who is not an authorised person may communicate this document or otherwise promote the Fund or shares therein to any person it the United Kingdom unless such person is both (a) a Permitted Recipient and (b) a person to whom an authorised person is permitted to communicate financial promotions relating to the Fund or otherwise promote the Fund under the rules in COBS 4,12 applicable to such authorised person. The securities referenced in this document have not been registered under the Securities Act of 1933 (the "1933 Act") or any other securities laws of any other US jurisdiction. Such securities may not be sold or transferred to US persons unless such sale or transfer is registered under the 1933 Act or exemption from such registration. This document is intended for professional investors only. Potential investors are recommended to carefully read the Prospectus and the Key Investor Information Document (KIID) before subscribing.

Investment ManagerInvNiche AM LtdHc+44 (0) 2045471610+4

massimo.baggiani@nicheam.com andrea.andreis@nicheam.com

www.nicheam.com

Investor Relations

Hawksmoor Partners Limited Stuart Fieldhouse

+44 (0) 20 7014 8060

stuart@hawksmoorpartners.com

www.hawksmoorpartners.com

Fund presentation

<u>KID</u>

<u>Key Risks</u>

Market Risk: The value of investments and the income from them can fall and investors may get back less than the amount invested. The fund invests in equity and equity related securities. These are sensitive to variations in the stock markets which can be volatile and change substantially in short periods of time.

Counterparty risk: which may occur due to the exposure the Fund might have through contracts with third parties.

Credit risk: which are linked to the debt securities the Fund may invest in.

Currency risk: when the Fund invests in assets denominated in a different currency. A devaluation of the asset's currency relative to the currency of the Fund will lead to a reduction in the value of the Fund.

Liquidity risk: which may occur when investments are made in financial instruments that could have a lower level of liquidity in some circumstances for example in the case of a market crash or default of issuers; due to significant redemptions by shareholders resulting in a potential decrease of the value of certain of the Fund's investments.

Operational risk: which may occur due to technical issues for example natural disasters, misunderstandings, and fraud.

Full details of all risks the Fund is exposed to are provided in the prospectus.



